

PROJECT:	PREPARED BY:	
PART #	QTY:	
NOTES:	DATE:	







PROJECT:	PREPARED BY:	
PART #	QTY:	
NOTES:	DATE:	





### **Parameter**

**WATTAGE** 50/100/150/200/300/400/600W LAMP LUMINOUS FLUX 170LM/W±5%(60°/90°/120°)

> 160LM/W±5%(30°) 120LM/W±5%(10°)

CRI Ra>70 CCT 2700-6500K

**RATED VOLTAGE** AC 100-240V 277V~, 50/60Hz

**POWER FACTOR** >0.95

**BEAM ANGLE** 10°/30°/60°/90°/120°

100W

**IP GRADE** 

**HEAT-SINK** ALUMINIUM COOLING FIN

**OPERATING TEMP** -40℃~60℃



#### 50W

17,000LM 8,500LM 2.4kg±5% 2.9kg±5% 291×102×266mm 291×102×266mm

150W

200W

25,500LM 34,000LM 3.8kg±5% 4.2kg±5% 291×219×334mm 291×219×334mm



#### 300W

51,000LM 5.6kg±5% 291×340×324mm



#### 400W

68,000LM 7.4kg±5% 485×219×334mm



#### 600W


102,000LM 10.3kg±5% 485×340×324mm






PROJECT:	PREPARED BY:	
PART #	QTY:	
NOTES:	DATE:	








Arc bracket rotatable 360°



Module rotatable 90°



- Ultra Lightweight
- Highly Efficient Heat Dissipation
- Multiway Air Flow+ Aluminum Cooling Fin



### **Application**







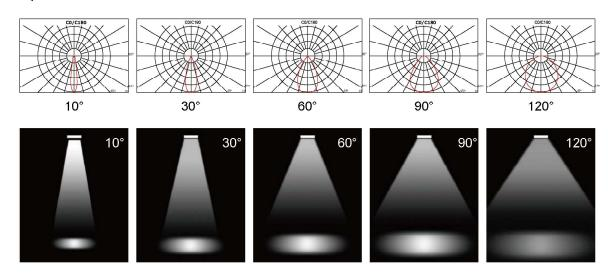




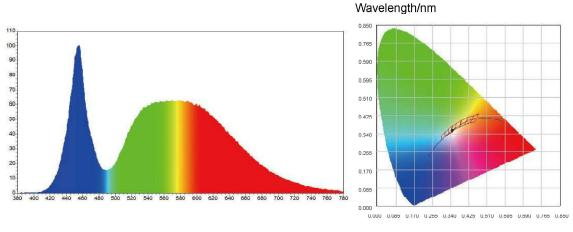
PROJECT:	PREPARED BY:	
PART #	QTY:	
NOTES:	DATE:	



# **Light Distribution Curve**



## Intergrating sphere test report CO-T400-200W-5000K

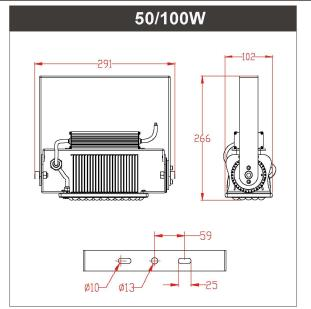


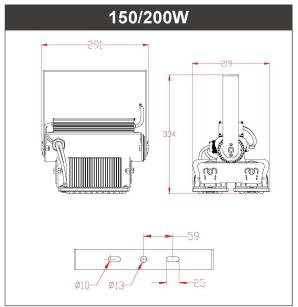
Spectrum		Electrical	Electrical		
WD:	574.0 nm	I(test):	97	972.0 mA	
WP:	456.0 nm	V:	V: 215.20 V		
HVV:	25.0 nm	Flux:	34820.0105 lm		
R%:	31.3	P:	17	0.269 lm/w	
G%:	43.1	P:	20	204.500 w	
В%:	25.6	PF:	0.0	9740	
CIE(x,y):	0.3514 , 0.3586	R1: 80.6	R2: 85.5	R3: 85.3	
CIE(u,v):	0.2130 , 0.3260	R4: 79.4	R5: 78.5	R6: 76.7	
Ra:	80.5	R7: 87.0	R8: 71.0	R9: 18.6	
DUV.	0.0010	R10: 60.7	R11: 76.5	R12: 43.1	
CCT:	4797 K	R13: 81.0	R14: 91.0	R15: 78.7	

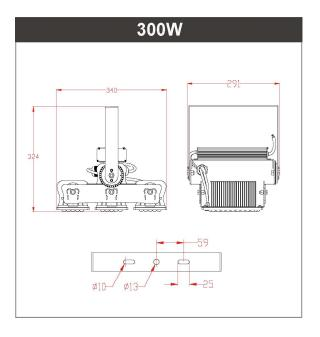


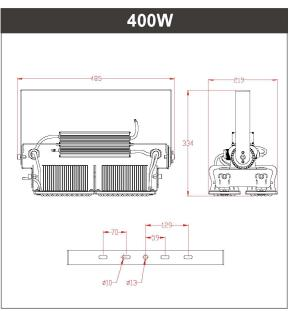
١	PROJECT:	PREPARED BY:	
	PART #	QTY:	
	NOTES:	DATE:	

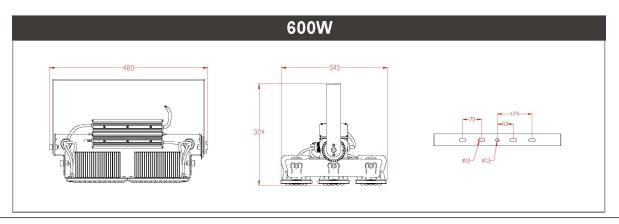














PROJECT:	PREPARED BY:	
PART#	QTY:	
NOTES:	DATE:	



Model	Size of Box	Gross Weight	Size of Carton	Gross Carton	Box Quantity /Carton
CO-T400B-50W	34*14*31cm	2.8KG±5%	71*35*34cm	16.3KG±5%	5
CO-T400A-100W	34*15*32cm	3.5KG±5%	71*35*34cm	18.0KG±5%	5
CO-T400B-150W	32*26*36m	4.7KG±5%	53*34*73cm	19.1KG±5%	4
CO-T400A-200W	32*25*35cm	5.1KG±5%	53*34*72cm	21.5 KG±5%	4
CO-T400A-300W	41*34*25cm	6.7KG±5%	67*42*27cm	15.5KG±5%	2
CO-T400A-400W	52*25*34cm	7.8KG±5%	55*53*38cm	18.7KG±5%	2
CO-T400A-600W	54*42*28cm	11.9KG±5%	55*44*59cm	25.2KG±5%	2

